Diversity Committee Meeting

MARCH 2025

Committee Members

B. Lopez, Chair S. Chu Dr. JR. Rizzo

M. Valdivia

N. Zuckerman

Diversity Committee Meeting

Monday, 3/24/2025 Time TBD

1. Public Comments

2. Approval of Minutes

Diversity Committee Meeting Minutes - Page 3

3. 2025 Diversity Work Plan

2025 Diversity Committee Work Plan - Page 6

4. Executive Summary / Presentation

Executive Summary/Presentation - Page 9

5. EEO Activitiy

EEO Activity and Workforce Report - Page 44

6. M/W/DBE and SDVOB Utilization

M/W/DBE and SDVOB Utilization - Page 61

7. Discretionary Awards

All Discretionary Spend Including A&E, IT and Legal - Page 70

8. Financial Services

Underwriter Fees - Page 72

9. Asset Fund Management

Asset Fund Management - Page 74

10. Business Development Initiatives

Business Development Initiatives - Page 78

11. Small Business Development Program Update

SBDP Update - Page 80

MTA DIVERSITY COMMITTEE

Meeting Minutes 2 Broadway, 20th Floor New York, NY 10004 Monday, December 16, 2024

The following Committee Members were present:

Hon. Blanca Lopez, Chair

Hon. Samuel Chu

Hon. Dr. John-Ross Rizzo

Hon. Midori Valdivia

Hon. Neal Zuckerman

The following staff were also present:

Lourdes Zapata, Chief Diversity and Inclusion Officer

Ray Burke, Deputy Chief Diversity and Inclusion Officer, MWDBE/SDVOB Contract Compliance

Dr. Rosalyn Green, Diversity & Equal Opportunity/ C&D Agency Chief EEO Officer

Evita Marrow, Deputy CDO, Operations & Programming

Christine Norman, Deputy CDO, Technology, Operations, DBE Certification & Outreach

Sheree Owens, Deputy CDO, Small Business Development Program

Barbara Cockfield, Senior Director, Diversity and Inclusion Initiatives

Chair Lopez asked Dr. Rizzo to serve as Chair who then called the December 2024 Diversity Committee to order.

1. PUBLIC SPEAKERS' SESSION

 There was one public speaker during the public comments portion of the meeting: Matty W. Buchys-Hyland

Refer to the video recording of the meeting produced by the MTA and maintained in MTA records for the content of each speaker's statements.

2. APPROVAL OF MINUTES

• Upon a motion duly made and seconded, the Committee approved the Minutes of the MTA Diversity Committee meeting held on September 23, 2024.

3. WORK PLAN REPORT

Acting Chair Dr. Rizzo asked if there were any changes to the 2024 Work Plan. Ms. Zapata confirmed that there were no changes or further updates. Ms. Zapata informed that the 2025 Work Plan has been added to the Diversity Committee Book for review. The 2025 Work Plan includes additional reports on MTA accessibility efforts and the MWBE task force initiatives. The 2024 Work Plan can be found on pages 6-8, and the 2025 Work Plan can be found on pages 9-11, of the Diversity Committee Book.

4. EXECUTIVE SUMMARY

- Ms. Zapata introduced and welcomed Evita Marrow, the new Deputy Chief of the Diversity Department, who will oversee operations and programming.
- Ms. Zapata shared the agenda items and introduced the present DDCR leadership and their team members.

EEO Activities

- Dr. Green reported on the MTA overall workforce numbers and an overview of the new hire statistics by race/ethnicity and reported gender for Q3. There was an increase in net self-identified females, males, individuals with disabilities, and minority hires compared to the 2023 Q3 report. There was a decrease in veteran hires in the same comparison report.
- The complete detailed data of the MTA workforce can be found on pages 39-58 of the Diversity Committee book.

M/W/DBE, SDVOB Activity

- Ms. Owens presented the results of the Request for Proposals (RFP) issued on March 11, 2024, for a new consulting firm. The JV of McKissack & WSP has been selected as the preferred consulting firm for the Small Business Development Program (SBDP) starting in Q1of 2025. The proposal will be formally submitted for approval by the full Board at the upcoming meeting.
- Ms. Owens also shared details and key changes to the Small Business Development Program.
- Mr. Burke presented highlights of the M/W/DBE and SDVOB fiscal year programs, focusing on top prime and subcontractor awards.
- Mr. Burke reported that MWBE and SDVOB payments exceeded the second quarter participation compared to the last fiscal year's engagement.
- Mr. Burke reported that participation in DBE awards is lower than last fiscal year.
- DDCR participated in 22 outreach events that were sponsored by various agencies and/or advocacy groups in January June 2024. In addition, DDCR held 4 virtual DBE certification workshops and 3 virtual new firm orientations.
- Ms. Norman stated that from January to September 2024, a total of 98 new DBE applications were received, and 72 of those firms were certified over an average of 54 days.
- Ms. Norman shared the MTA certification program success story highlighting a certified firm and its achievements.

Diversity Equity and Inclusion (DEI)

- Ms. Zapata highlighted the events that were organized by the department in Q3 of 2024.
- Ms. Cockfield shared updates on the Employee Resource Groups (ERG) events, activities, and accomplishments in Q3 of 2024.

Refer to the video recording of the meeting, produced by the MTA and maintained in MTA records, for the details of the Executive Summary report and the Diversity Committee members' comments and discussion.

5. ADJOURNMENT

The meeting was adjourned by Acting Chair Dr. Rizzo

Respectfully submitted, Ipek M. Fulford Civil Rights Business Liaison

2025 Diversity Committee Work Plan

I. RECURRING AGENDA ITEMS

	Responsibility
Approval of Minutes	Committee Chair & Members
Committee Work Plan	Committee Chair & Members
MTA Agency-wide DEO Program Activities	
(EEO, Title VI and 5-year DEI Strategic Plan)	
MTA Agency-wide Business Diversity Initiatives	Dept. of Diversity/Civil Rights
MTA DBE Certification Program Activities	
M/W/DBE and SDVOB Contract Compliance Activities	
Action Items (if any)	As listed

II. SPECIFIC AGENDA ITEMS

March 2025	Responsibility	
M/W/DBE, SDVOB Advisory Board	Dept. of Diversity/Civil Rights	
2024 Year-End Report		
Expansion of Diversity Committee Scope - Accessibility		
Small Business Mentoring Program Update		

June 2025	Responsibility	
1 st Quarter 2024 Report	Dont of Divorcity/Civil Bights	
Recommitment to Equal Opportunity ("EO")	Dept. of Diversity/Civil Rights	
Recruitment Strategies for MTAHQ and MTA Agencies	MTAHQ and Agency Staff	

September 2025	Responsibility
2 nd Quarter 2024 Report	
5-Year DEI Strategic Plan – Bi-Annual Update	Dept. of Diversity/Civil Rights
M/W/DBE, SDVOB Task Force - Update	

December 2025	Responsibility	
3 rd Quarter 2024 Report		
2026 Diversity Committee Workplan	Dept. of Diversity/Civil Rights	
EEO Program Accomplishments		
Diversity Committee Charter Review	Committee Chair & Members	

Detailed Summary

I. RECURRING

Approval of Minutes

Approval of the official proceedings of the previous month's Committee meeting.

Diversity Committee Work Plan

An update of any edits and/or changes in the work plan.

MTA Agency-wide Business and Diversity Initiatives Program Activities

The MTA Department of Diversity and Civil Rights update of planned Agency-wide Business and Diversity Initiatives Program activities.

MTA Agency-wide Diversity and Equal Opportunity Program Activities

The MTA Department of Diversity and Civil Rights update of agency-wide workforce analysis, employee/customer/stakeholder diversity initiatives and EO complaints.

MTA DBE Certification Program Activities

MTA Department of Diversity and Civil Rights update of DBE Certification Program activities.

M/W/DBE and SDVOB Contract Compliance Activities

MTA Department of Diversity and Civil Rights update of M/W/DBE and SDVOB contract activities and program initiatives.

Action Items

Staff summary documents presented to the Board for approval of items affecting business standards and practices.

II. SPECIFIC AGENDA ITEMS

March 2025

- M/W/DBE, SDVOB Task Force
 - The Department of Diversity and Civil Rights report to establish an interagency Task Force to explore and improve M/W/DBE and SDVOB participation in non-construction contracts.
- 2024 Year-End Report

The Department of Diversity and Civil Rights will present 2024 year-end update on MTA Agency-wide DEO and M/W/DBE and SDVOB contract compliance activities.

- Expansion of Diversity Committee Scope Accessibility
 Results and recommended reporting changes to address the expansion of Committee activity to include reporting on accessibility matters relevant to the MTA's workforce.
- Small Business Mentoring Program Update
 DDCR will provide an update on the program rollout and transition for the current SBMP cycle.

June 2025

• 1st Quarter 2025 Report

The Department of Diversity and Civil Rights will present 1st quarter 2025 update on MTA Agency-wide DEO, and M/W/DBE and SDVOB contract compliance activities

Recommitment to Equal Opportunity ("EO")

Each year, the MTA disseminates Policies addressing the Americans with Disabilities Act ("ADA"), Sexual and Other Discriminatory Harassment Prevention, and Equal Employment Opportunity to reaffirm MTA's commitment to ensuring a workplace environment free from illegal discrimination and to ensure continued

compliance with all applicable laws and regulations. The Department of Diversity and Civil Rights will present the 2025 EO Policy Statements.

 Recruitment Strategies
 Staff from the Department of Diversity and Civil Rights, MTAHQ, and MTA Agencies will present recruitment strategies to address the underutilization of minorities and women in the workforce.

September 2025

• 2nd Quarter 2025 Report

The Department of Diversity and Civil Rights will present 2nd quarter 2025 update on MTA Agency-wide DEO, and M/W/DBE and SDVOB contract compliance activities.

- 5-Year DEI Strategic Plan Bi-Annual Update
 The Department of Diversity and Civil Rights will present MTA's progress towards its 5-year DEI Strategic Plan developed to comply with the New York State Executive Order 187.
- M/W/DBE, SDVOB Task Force Update
 The Department of Diversity and Civil Rights report will address progress made by the Task Force to improve M/W/DBE and SDVOB participation.

December 2025

- 3rd Quarter 2025 Report
 The Department of Diversity and Civil Rights will present 3rd quarter 2025 update on MTA Agency-wide DEO, and M/W/DBE and SDVOB contract compliance activities
- 2026 Diversity Committee Work Plan
 The Department of Diversity and Civil Rights will present an updated Diversity Committee Work Plan for 2026.
- EEO Program Accomplishments
- Diversity Committee Charter Review
 The Diversity Committee will review and assess the adequacy of its charter and recommend changes as necessary.





Department of Diversity and Civil Rights

Diversity
Committee
Presentation/
Executive
Summary



Fully Accessible
Westchester SqFast Tremont Av

March 24, 2025

Agenda:

- I. Update: Status of DEI Programming at the MTA
- II. Expansion of Diversity Committee Scope Accessibility
- III. M/W/DBE, SDVOB Advisory Board
- IV. MTA-wide EEO Activities 4Q Reporting
 - Workplace Statistics
- V. 2024-25 MW/DBE Activity
 - Small Business Development Program (SBMP)
 - · Contract Compliance
 - Fiscal Year Program Highlights
 - MWBE/DBE/SDVOB Payments & Awards
 - · Outreach & Certification Activities
 - MWBE Success Story



Department of Diversity and Civil Rights

VI. MTA 2025-29 Capital Plan – Anticipated Small Business Engagement

VII. Q4 ERG Events



MTA
M/W/DBE &
SDVOB
Advisory Board



MTA M/W/DBE, SDVOB Advisory Board Members



Dean E. Bennett / J.K. Bennet & Associates

Dean E. Bennett is the President and CEO of J.K. Bennett and Associates, a New York management consulting firm. He has previously worked as Executive Director at Empire State Development, focusing on minority and women business development, and has held roles in construction and minority affairs. He serves on the boards of Career Opportunities for Accounting Professionals and NYU Winthrop University Hospital.



Mark Brazier / TruFund Financial Services

M. O'Neal Brazier is an economic development professional with expertise in managing mission-driven organizations. Currently, he is Vice President and Managing Director at TruFund Financial Services, where he helps businesses access capital and assess risks. His experience spans leadership, financial planning, and public/private partnerships across various sectors.



Michael Clay / Embrace Partners

Michael Clay is a leader in insurance and construction diversity with 30 years of public policy experience. He initiated New York's statewide Surety Training program and managed the first MWBE technical assistance program for DASNY. Recently, he helped develop the DASNY Capital Management Plan to provide MWBE/SDVOB subcontractors access to bonding and capital. Currently, he oversees procurement strategy at Embrace Partners to drive sustainable growth.





Rev. Jaques DeGraff / DeGraff & Associates

Reverend Jacques Andre De Graff has been with Canaan Baptist Church since 1998 and is a notable advocate for Minority and Women-owned businesses in New York. He cochairs the New York Friends of Puerto Rico and is the 1st Vice President of the One Hundred Black Men, New York. He has helped establish two public high schools, is a founding member of Harlem Week, and serves as Chair of The Friends of Harlem Hospital. Additionally, he is involved with the Non-Traditional Employment for Women program and has contributed to Nielsen Corporation and Columbia University's Manhattanville expansion project.



Hely Duarte / Zion Contracting LLC

Hely Duarte, founder of Zion Contracting, has over 25 years in the construction industry, focusing on government transportation projects. Under his leadership, Zion has seen significant growth, with a 27.07% annual rate and a 3536% revenue increase, highlighting the role of MWBEs in New York. He mentors other MWBE firms, advocates for the MTA Mentoring Program, and engages with policymakers to enhance MWBE opportunities. Hely also contributes to non-profits and serves on the MTA MWBE Advisory Board, promoting diversity in infrastructure projects.



Blair M. Duncan / UMEZ

Mr. Duncan is the President and CEO of the Upper Manhattan Empowerment Zone Development Corporation (UMEZ), which promotes economic development in Upper Manhattan. He joined UMEZ in 2003 as General Counsel and has since expanded its lending and managed transformative projects. Duncan has a background in law and finance, including roles at Merrill Lynch and national law firms. He holds degrees from the University of Michigan and the University of Pennsylvania. Additionally, he serves on several boards, including the Regional Plan Association.



Julie Harris / Council of Black Architecture & Engineering Companies

Julie Harris is an Executive Strategy Consultant and Market Executive for Lu Engineers, co-founder of the Council of Black Architects and Engineering Companies, and a former Olympian. She is an expert on inclusion policy and workforce diversity, having led significant projects such as the JFK and LaGuardia Airport redevelopments. Julie has also worked with Inroads Inc. and LSU's Engineering Diversity Program, and she serves on several advisory boards. In 2016, she was recognized on the NYS assembly floor for her advocacy for MWBE concerns.





Gary A. Johnson / NY NAACP

Garry Anthony Johnson is a consultant and developer with over 30 years of experience in architecture, construction, and real estate. He specializes in economic and business development initiatives for underrepresented communities, focusing on maritime tourism, entertainment, and workforce development in underserved markets in the U.S. and the Caribbean. Since 2008, he has served as the Economic Development Chairman for the NAACP New York State Conference, helping small businesses access government and private sector contracts.



Roxanne Nielsen / Manhattan MBDA

Roxanne Neilson is the Managing Director of the Minority Business Development Agency Manhattan Center. With over 25 years in construction, she was the first African American woman journeyman carpenter in Hawaii. She holds degrees in Political Science from Swarthmore College and Applied Engineering. Neilson founded RM Neilson Associates Inc. and served as the Outreach Administrator for the Tappan Zee Bridge project. She is also the CTO of Self Storage & ETC in Connecticut.



Nayan Parikh / NAMC, TriState Chapter

The owner of the general contracting and construction management company, Ashnu International, Nayan Parikh's civil construction firm caters to various federal and state agencies and private clients. Parikh, who was a civil engineer in India until he immigrated to the United States and later founded Ashnu International in 1998, is executive vice president of the National Association of Minority Contractors. He was also a member of New York City Mayor Eric Adams' Capital Process Reform Task Force.



Tanya E. Pope / Columbia University

Tanya E. Pope is the Assistant Vice President of University Supplier Diversity at Columbia University, focusing on diverse vendor sourcing and compliance for construction projects. She launched the CU Grow Vendor Development Program in 2017 to support Minority, Women, and Local businesses. In 2022, she partnered with Ascend NYC to expand opportunities for businesses of color. Tanya also serves as VP of Public Policy at the Women Builders Council and is on Mayor Eric Adams' MWBE Advisory Board.





Marcelo D. Reggiardo / NHBG

Marcelo Reggiardo is the CEO of AlianzaDuffy, a certified contract furniture dealership representing Miller Knoll and over 100 manufacturers. He previously led Alianza Services LLC, which merged with LJ Duffy. Marcelo is a strong advocate for DEI and mentors MWBE firms. Before the furniture industry, he spent 20 years in international logistics with OCASA International. He is active in organizations like IFMA and BOMA.



Zenaida Rodriguez / RASC

Zenaida is the executive director of the Regional Alliance for Small Contractors, focusing on fundraising and training. Previously, she served in the Hochul Administration as Director of Human Resources for downstate Executive Offices, and she was Deputy Chief Diversity Officer at the MTA, enhancing access to procurement for minority firms. She chairs the Competitive Edge Conference Committee. Most recently, she was selected to serve on the Mayor's M/WBE Advisory Council and the Mayor's Latino Small Business Task Force.



Yolanda Valdes / Empower Contracting

Yolanda Valdes founded Empower Contracting Inc. in 2014 after Hurricane Sandy, starting with one employee and \$7,384 in revenue. By 2022, the firm had grown to six employees and \$1 million in revenue, thanks to resources from the Entrepreneurship Assistance Centers (EAC) at Suffolk County Community College. Empower is now MWBE-certified and secured 12 contracts in 2022, including one with the MTA.



Agenda:

- I. Update: Status of DEI Programming at the MTA
- II. Expansion of Diversity Committee Scope Accessibility
- III. M/W/DBE, SDVOB Advisory Board
- IV. MTA-wide EEO Activities 4Q Reporting
 - Workplace Statistics
- V. 2024-25 MW/DBE Activity
 - Small Business Development Program (SBMP)
 - Contract Compliance
 - Fiscal Year Program Highlights
 - MWBE/DBE/SDVOB Payments & Awards
 - · Outreach & Certification Activities
 - MWBE Success Story



Department of Diversity and Civil Rights

5

VI. MTA 2025-29 Capital Plan – Anticipated Small Business Engagement

VII. Q4 ERG Events

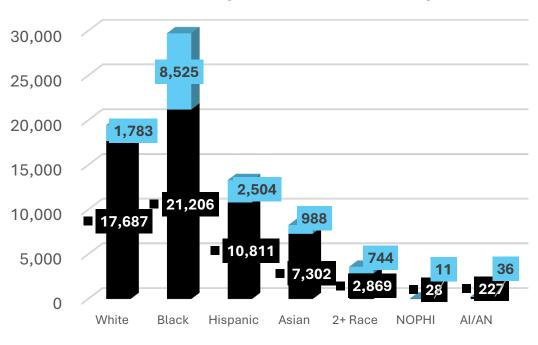


MTA - Wide Workforce: Q4

74,721 strong as of December 31, 2024

- 20% (14,591) selfidentified as females
- **74**% (55,251) self-identified as **minorities**
- **3**% (1,882) **veterans**
- 1% (782) selfidentified as a person with a disability

Workforce by Sex and Ethnicity



Male

Female



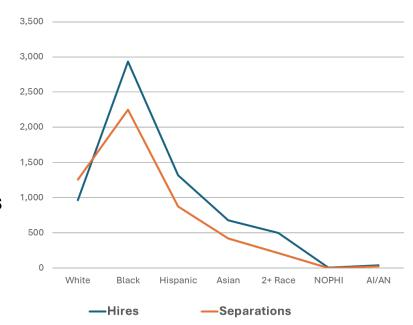
NOTE: Data may vary by +/- 4% due to variations in reporting methodology and/or external factors affecting the data collection process



MTA – Wide Workforce: Q3

Hires and Separations
January 1, 2024 – December 31, 2024

- 6,441 new hires and 5,034 separations
- Net increase of 421 selfidentified female and 986 selfidentified male employees.
- Net increase of 1,699 minorities
- Net decrease of 89 selfidentified veteran and net decrease of 42 self identified individuals with a disability



NOTE: Data may vary by +/- 4% due to variations in reporting methodology and/or external factors affecting the data collection process



Agenda:

- I. Update: Status of DEI Programming at the MTA
- II. Expansion of Diversity Committee Scope Accessibility
- III. M/W/DBE, SDVOB Advisory Board
- IV. MTA-wide EEO Activities 4Q Reporting
 - Workplace Statistics

V. 2024-25 MW/DBE Activity

- Small Business Development Program (SBMP)
- · Contract Compliance
- Fiscal Year Program Highlights
- MWBE/DBE/SDVOB Payments & Awards
- · Outreach & Certification Activities
- MWBE Success Story



Department of Diversity and Civil Rights

8

VI. MTA 2025-29 Capital Plan – Anticipated Small Business Engagement

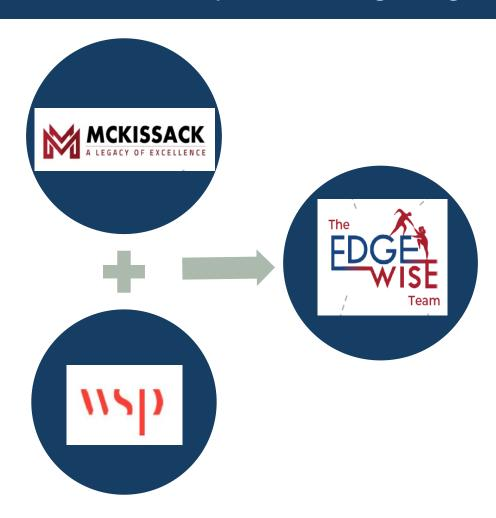
VII. Q4 ERG Events



Small Business Development Program (SBDP)

2024-25 SBDP Activity

Small Business Development Program (SBDP) New Partnerships & New Beginnings



Small Business Development Program (SBDP) 2024 Contract Awards

Small Business Development Program	2023 Total Contracts	2024 Total Contracts	202	4 SBMP Co	ontract Awa	ırds
	Awarded	Awarded	Q1	Q2	Q3	Q4
Number of Awarded Contracts	60	23	3	0	1	19
Total Contract Value	\$67.8	\$32.2 M	\$8.7 M	\$0	\$1.0 M	\$22.5 M



Department of
Diversity and Civil Rights

2024-25 MW/DBE & SDVOB Activity

Contract Compliance Q4

Compliance Strategies

- MWDBE and SDVOB goals are monitored daily for compliance meetings are held when the goal is not being met at or about 50% contract completion.
- Site visits are scheduled to address subcontractor performance, and payment issues, and to mitigate and address Commercial Useful Function issues (CUF) and fraud.
- Waiver requests are reviewed thoroughly for completeness and adequate good faith effort and will not be considered without concurrence from project management.
- Metropolitan
 Transportation
 Authority
 Department of
 Diversity and Civil Rights

- ✓ DDCR currently monitors more than **1,300 contracts** for MW/DBE and SDVOB goal compliance.
- ✓ In 2024, DDCR:
 - Conducted 563 site visits for MWDBE and SDVOB contract compliance.
 Monthly Average: 47
 - Closed 150 contracts.
 Monthly Average: 12.5

MWBE, DBE, SDVOB Program – Fiscal Year Program Highlights

Report Period	Goal Type	Top Prime Award	Top Subcontractor Award
Federal FY: October 1, 2023 – September 30, 2024	DBE	Voltamp Electrical \$49M	Dagnachew & Associates \$32M
	MBE	Zion Contracting LLC \$51.6M	RMD Electric \$26M
NYS FY: April 1 – December 31, 2024	WBE	Protek Information Technology \$10M	Northeast Structural Steel \$26M
	SDVOB	Transit Resources \$3M	M.C. Fuhrman & Assoc., LLC \$3.8M

Federal Fiscal Year		
Report Frequency Reporting Period Reported		
Comei Ammurallu	October 1 – March 31	Q1
Semi Annually	April 1 – September 30	Q2

State Fiscal Year			
Report Frequency Reporting Period		Reported	
Quarterly	April 1 – June 30	Q1	
	July 1 – September 30	Q2	
	October 1 – December 31	Q3	
	January 1 – March 31	Q4	



SDVOB Utilization & Payments

	NYS FY 2024/2025 Apr. – Dec. 2024	NYS FY 2023/2024 <i>Apr. – Dec.</i> 2023
SDVOB %	8%	7%
SDVOB Payments	\$48,784,428	\$30,635,261

NYS FY 2024/2025 SDVOB (APRIL 2024 - DECEMBER 2024)				
Industry Amount Paid Amount Paid				
C - Commodities	(\$) \$ 22,000,410	(%)		
	\$ 22,969,416	47%		
CC - Construction Consultants	\$ 2,156,267	4%		
CN - Construction	\$ 18,471,711	38%		
SC - Services / Consultants	\$ 5,187,033	11%		
Grand Total \$ 48,784,428 100%				

NYS FY 2023/2024 SDVOB (APRIL 2023 - DECEMBER 2023)				
Industry	Amount Paid	Amount Paid		
mustry	(\$)	(%)		
C - Commodities	\$ 8,739,547	29%		
CC - Construction Consultants	\$ 2,121,408	7%		
CN - Construction	\$ 11,857,261	39%		
SC - Services / Consultants	\$ 7,917,044 26%			
Grand Total \$ 30,635,261 100%				



MWBE Utilization & Payments

	NYS FY 2024/2025	NYS FY 2023/2024
	Apr. – Dec. 2024	Apr. – Dec. 2023
MWBE %	32%	32.50%
MWBE Payments	\$682,712,151	\$556,306,583

NYS FY 2024/2025 MWBE (APRIL 2024 - DECEMBER 2024)			
Industry	Amount Paid	Amount Paid	
Industry	(\$)	(%)	
C - Commodities	\$ 131,944,484	19%	
CC - Construction Consultants	\$ 18,385,903	3%	
CN - Construction	\$352,761,066	52%	
SC - Services / Consultants	\$179,620,698	26%	
Grand Total \$682,712,151 100%			

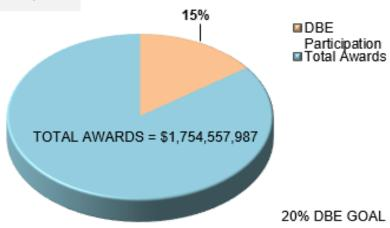
NYS FY 2023/2024			
MWBE			
(APRIL 2023 - DECEMBER 2023)			
Industry	Amount Paid	Amount Paid	
	(\$)	(%)	
C - Commodities	\$ 99,043,574	18%	
CC - Construction Consultants	\$ 28,591,463	5%	
CN - Construction	\$ 254,904,479	46%	
SC - Services / Consultants	\$ 173,767,067	31%	
Grand Total \$ 556,306,58		100%	



DBE Program – Awards

DBE Goal 20%	Federal Fiscal Year 2023-2024 Oct. 2023-Sept. 2024	NY State Fiscal Year 2022-2023 Oct. 2022-Sept. 2023
% DBE Participation	15%	16%
DBE Award Amount	\$263,954,665	\$392,388,961

Total Number of Federally Funded Contracts: 297
Total Number of Contracts with DBE Goals: 113





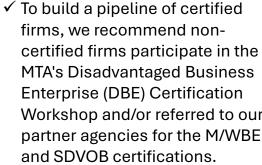
MWBE, DBE, SDVOB Program – Outreach Activity

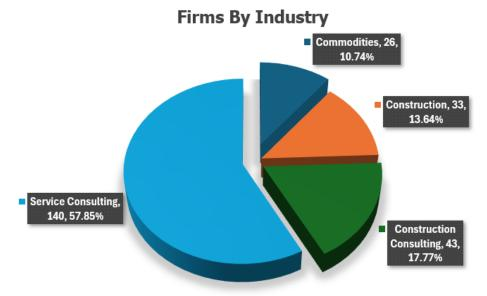
✓ Newly certified and/or currently certified firms new to the MTA are invited to the MTA's New Firm Orientation Session (NFOS). The NFOS integrates certified firms into the MTA procurement process.

√ 7	To build a pipeline of certified
f	firms, we recommend non-
(certified firms participate in the
1	MTA's Disadvantaged Business
E	Enterprise (DBE) Certification
١	Workshop and/or referred to our
ŗ	partner agencies for the M/WBE
á	and SDVOB certifications.

Total Number of Firms Interested in Doing Business with the
MTA (October – December 2024): 242

Current Certification Type(s)			
MBE/WBE/DBE/SDVOB	159		
NON-CERTIFIED FIRMS	83		







MWBE, DBE, SDVOB Program – DBE Certification Activity

	January – December 2024	January – December 2023
Total of New Applications Received	126	107
Total New Firms Certified	88	90
Average Time to Process Applications (Days)	55	49



MWBE Success Story



Nancy Pavis
President





Empire Electronics Inc., DBA Empire USA (WBE)

Empire Electronics Inc. is a leading distributor of computer hardware, electronic components, IT and computing products, datacom and networking products, as well as custom assemblies for retailers, government agencies, the United States Navy, and the U.S. military.

Over the past five years, Empire Electronics Inc. has earned more than \$2.5 million by supplying the MTA with a variety of IT supplies and miscellaneous items, including rail lubricants, wet/dry vacuum cleaners, and disposable earbuds. These supplies were acquired through both discretionary and competitive bids. Empire USA sources and maintains inventory to meet the needs of a diverse range of customers seeking cost-effective procurement solutions and support for obsolete or end-of-life components.

Agenda:

- I. Update: Status of DEI Programming at the MTA
- II. Expansion of Diversity Committee Scope Accessibility
- III. M/W/DBE, SDVOB Advisory Board
- IV. MTA-wide EEO Activities 4Q Reporting
 - Workplace Statistics
- V. 2024-25 MW/DBE Activity
 - Small Business Development Program (SBMP)
 - Contract Compliance
 - Fiscal Year Program Highlights
 - MWBE/DBE/SDVOB Payments & Awards
 - Outreach & Certification Activities
 - MWBE Success Story



Department of Diversity and Civil Rights

VI. MTA 2025-29 Capital Plan - Anticipated Small Business Engagement

21

VII. Q4 ERG Events

MTA 2025-29 Capital Plan Anticipated HUB Spend



The proposed 2025-2029 Capital Plan includes \$65.4 billion in investments to be approved by the MTA's Capital Program Review Board, and an additional \$3 billion in investment by MTA's Bridges and Tunnels.

The MTA has analyzed the budget and resulting projects to identify third-party contracting opportunities subject to goal setting for Historically Underutilized Business (HUB) spend.



MTA 2025-29 Capital Plan Anticipated HUB Spend

Over the next five years, the MTA anticipates approximately \$7.5B in funding will be available for MWBE/SDVOB/DBE contracting.

	Allocation	Third Party	Anticipated	Anticipated
	(in \$M)	Contracting	MWBE/SDVOB Spend	DBE Spend
Total 2025-29 Capital Plan	\$68.4M	\$37M	\$6.5 -\$7B	\$500-1M





MTA 2025-29 Capital Plan MW/DBE and SDVOB Commitments

- ✓ Award \$6.5-\$7.5 billion to MWBEs, DBEs, and SDVOBs as part of the approved 2025-2029 Capital Plan
- ✓ Award \$400 million for small businesses through the Small Business Mentoring Program (SBMP)
- ✓ Add local hiring goals to \$5 billion of contracts in the 2025-2029 Capital Plan, creating thousands of union-pay jobs (~5,000-10,000)
- ✓ Over the next five years:
 - Add 350 more firms to the SBMP
 - Certify 300 new DBE firms





Agenda:

- I. Update: Status of DEI Programming at the MTA
- II. Expansion of Diversity Committee Scope Accessibility
- III. M/W/DBE, SDVOB Advisory Board
- IV. MTA-wide EEO Activities 4Q Reporting
 - Workplace Statistics
- V. 2024-25 MW/DBE Activity
 - Small Business Development Program (SBMP)
 - Contract Compliance
 - Fiscal Year Program Highlights
 - MWBE/DBE/SDVOB Payments & Awards
 - · Outreach & Certification Activities
 - MWBE Success Story



Department of Diversity and Civil Rights

VI. MTA 2025-29 Capital Plan - Anticipated Small Business Engagement

VII. Q4 ERG Events






















MTA Employee Resource Groups (ERGs)



MTA Employee Resource Groups (ERGs) help foster a diverse and inclusive workplace aligned with our mission, values and goals, and offer a sense of community and belonging to all MTA employees.

The unique perspectives of ERG members help bring employee-driven solutions to some of our critical challenges and help shape our strategic priorities.

ERGs are led by employees with guidance from an MTA executive sponsor. They are open for all employees to join and participation is completely voluntary.

Employee Resource Groups



ERG members...

Create bonds around shared interests, experiences, cultures, or ideas and share these across the MTA through fun and informative programs and events.

Contribute ideas, perspectives, and solutions to improve our workplace.

Play a role in increasing awareness

of Diversity, Equity, and Inclusion (DEI) at the MTA and help promote an atmosphere of respect and appreciation for differences.

Champion the MTA as an Employer of Choice.

Find us online at:

https://mtatoday.mta.org/employee-resource-group/



Join one or more ERGs at:



Employee Resource Groups



All Member Meeting & Recruitment Fair Long Island Railroad (LIRR), Hillside December 10, 2024

All member meetings allow colleagues of the ten ERGs to network, collaborate, and connect which aids in creating inclusivity and increases employees' sense of belonging.







Train Module Exhibit February 6, 2025

All Generational ERG hosted an all-day exhibition showcasing the efforts and creativity of the All-Generational members who participated in a year-long joint train module-building initiative.















Black History Month Celebration February 20, 2025

The Black Employee Group for Inclusion and Networking (B.E.G.I.N) hosted its Annual Black History Program themed "African Americans and Labor." This program highlighted how various forms of work—paid, unpaid, skilled, and unskilled—impact the experiences of Black individuals. The event featured a multimedia presentation with speakers, music, and displays.









Women History Month Expanding HERizons March 2025

Empowering Women in Transit (EWT) has the following events for the 2025 Women's History celebration:

- Expanding HERizons Through The ERG Experience (Panel Discussion)
- Questions and Guidance on MTA Code of Ethics (Panel Discussion)
- The Expanding HERizons Celebration



Thank you from the DDCR team...

Lourdes Zapata (she/ella)

Chief Diversity and Inclusion Officer

Ray Burke (he/him)

Deputy Chief Diversity and Inclusion Officer, MWDBE/SDVOB Contract Compliance

Dr. Rosalyn Green (she/her)

Deputy Chief Diversity and Inclusion Officer, Diversity & Equal Opportunity/ C&D Agency Chief EEO Officer

Evita Marrow (she/her)

Deputy Chief Diversity and Inclusion Officer, Programming & Operations

Christine Norman (she/her)

Deputy Chief Diversity and Inclusion Officer, Technology, Operations, DBE Certification & Outreach

Sheree Owens (she/her)

Deputy Chief Diversity and Inclusion Officer, Small Business Mentoring Program







Metropolitan Transportation Authority Diversity and Equal Opportunity 4th Quarter Progress Report

March 24, 2025





Department of Diversity and Civil Rights EEO Tower

As a grantee recipient of the US Department of Transportation, Federal Transit Administration (FTA) funding, MTA is obligated to maintain and comply with the EEO Program (EEOP) requirements as indicated in FTA circular 4704.1A.

Purpose - Resulting from the NYS Public Authority Law enacted (*Title 11 of Article 5, §1279-e*), known as
 Transformation, the EEO Tower was created to consolidate organizational undertakings and serve as a
 resource to the Agency Chief EO Officers to improve MTA's compliance efforts in response to federal and
 state requirements regarding equal employment statutes and regulations

The EEO tower serves a compliance function regarding employment practices within the MTA and its agencies.

- Impact Provide technical assistance regarding the update, administration and implementation of the federal EEO Program and other regulatory requirements to promote transparency and standardization of processes and systems used in employment actions, across all agencies.
- Focus This presentation will highlight accomplishments in improving data integrity for EEO reporting and showcase 2024 movements into (and within) leadership positions





Workforce Reporting 4th Quarter Progress Report





Definitions of EEO Job Categories

- Officials & Administrators Occupations in which employees set broad policies, exercise overall
 responsibility for execution of these policies, or direct individual departments or special phases of the
 agency's operations, or provide specialized consultation on a regional, district or area basis.
- Professionals Occupations which require specialized and theoretical knowledge which is usually
 acquired through college training or through work experience and other training which provides
 comparable knowledge.
- Technicians Occupations which require a combination of basic scientific or technical knowledge and manual skill which can be obtained through specialized post-secondary school education or through equivalent on-the-job training.
- Protective Services Occupations in which workers are entrusted with public safety, security and protection from destructive forces.





Definitions of EEO Job Categories (con't)

- Paraprofessionals Occupations in which workers perform some of the duties of a professional or technician in a supportive role, which usually require less formal training and/or experience normally required for professional or technical status.
- Administrative Support Occupations in which workers are responsible for internal and external communication, recording and retrieval of data and/or information and other paperwork required in an office.
- Skilled Craft Occupations in which workers perform jobs which require special manual skill and a
 thorough and comprehensive knowledge of the process involved in the work which is acquired
 through on-the-job training and experience or through apprenticeship or other formal training
 programs.
- Service Maintenance Occupations in which workers perform duties which result in or contribute to the comfort, convenience, hygiene or safety of the general public or which contribute to the upkeep and care of buildings, facilities or grounds of public property.





MTA-Wide Representation Overview

Reporting from a One-MTA organizational perspective, this quarterly report provides a basic overview of the current workforce representation within each agency and of the hiring and separations activities during the reporting period ending **December 31**st, **2024**.

The hiring & separation activity is described as only those employees coming into or out of the organization for each agency, by race and/or gender. Data on internal transfers between agencies as well as temporary workers (e.g. rehired retirees, contingents) are not included.

Also shown on the slides are the internal and external complaints filed with the organization, by allegation type (a.k.a. bases).





EEO Summary

- MTA's overall workforce is currently comprised of 74,721 employees; of which 14,591 (20 %) are self-identified Females,* 55,251 (74 %) are Minorities, 1,882 (3%) are Veterans,* and 782 (1%) are Persons with Disabilities.
- MTA Agencies hired 6,441 new employees into the organization; of which 1,580 (25%) are self-identified Females,* 5,474 (85%) are Minorities, 93 (1%) are veterans, and 42 (1%) are Persons With Disabilities.
- During 2024, MTA Agencies received a total of 308 EEO complaints (Including lawsuits); of which 176 were internal and 104 were external.
- □ As of December 31, 2024, the representation of self-identified females has increased by 476 employees and the representation of minorities has increased by 1,605 employees, when compared to December 31, 2023.

- □ In comparison to 4Q 2023, the MTA workforce size has increased by 2%. Although the presentation representation for those who self-identified as a veteran decreased by 14% (from 2,180 in 2023 to 1,882 in 2024), those who self-identified as a person with disabilities increased by 11% (from 705 in 2023 to 782 in 2024).
- □ Trends

- Constant
- Downward
- Upward

Strategies for Improvement

- Identify the specific drivers by job titles within the underutilized categories.
- Create and customize targeted strategies to address areas of underutilization in the newly created job groups.
- Utilize Employee Resource Groups to positively impact the recruitment, engagement and building of MTA's workplace culture.





MTA-Wide Workforce as of December 31, 2024

JOB CATEGORY	TOTAL		Mino	rities	WHITES		BLACKS		HISPANICS		ASIANS		AI/AN*		NHOPI**		2+ R	ACES	VETE	RANS	PWI	D***
	#	96	#	%	#	%	#	%	#	%	#	%	#	%	#	%	#	%	#	%	#	%
Officials & Administrators	5,755		3354	58%	2,401	42%	1,324	23%	719	12%	895	16%	13	0%	4	096	399	796	201	3%	213	496
F	1,699	30%	1215	21%	484	896	601	10%	239	496	262	5%	4	096	0	096	109	296	18	096	72	196
M	4,056	70%	2139	37%	1,917	33%	723	13%	480	896	633	11%	9	096	4	0%	290	5%	183	3%	141	296
Professionals	4,487		3195	7196	1,292	29%	1,153	26%	589	13%	1,057	24%	12	0%	5	0%	379	8%	89	296	159	496
F	1,706	38%	1374	31%	332	796	644	1496	231	5%	332	796	4	096	5	096	158	496	15	096	73	296
М	2,781	62%	1821	4196	960	21%	509	1196	358	896	725	16%	8	096	0	096	221	596	74	296	86	296
Technicians	615		354	58%	261	42%	138	22%	96	16%	82	13%	4	196	1	096	33	5%	25	496	17	3%
F	77	1396	61	10%	16	396	39	696	14	296	3	0%	0	0%	0	096	5	196	3	096	4	196
M	538	87%	293	48%	245	40%	99	16%	82	13%	79	13%	4	196	1	O96	28	5%	22	496	13	296
Protective Services	2,242		1483	66%	759	34%	676	30%	582	26%	138	6%	2	0%	2	0%	83	4%	127	6%	17	196
F	411	1896	322	14%	89	496	184	896	106	5%	7	0%	1	0%	0	096	24	196	11	096	6	096
м	1,831	82%	1161	52%	670	30%	492	22%	476	21%	131	6%	1	096	2	096	59	3%	116	5%	11	096
Paraprofessionals	112		87	78%	25	22%	48	43%	18	16%	11	10%	1	196	1	196	8	796	2	296	1	196
F	73	65%	65	58%	8	796	37	33%	13	12%	7	6%	1	196	1	196	6	596	0	096	1	196
М	39	35%	22	20%	17	15%	11	10%	5	496	4	496	0	0%	0	096	2	296	2	296	0	096
Administrative Support	1,593		1231	77%	362	23%	665	42%	247	16%	210	13%	6	096	1	O96	102	6%	24	296	44	3%
F	869	55%	737	46%	132	8%	432	27%	142	9%	98	6%	3	0%	1	096	61	496	9	196	24	296
M	724	45%	494	31%	230	14%	233	15%	105	796	112	796	3	096	0	0%	41	3%	15	196	20	196
Skilled Craft	23,141	1	14615	63%	8,526	37%	6,836	30%	3,253	14%	3,189	14%	119	196	18	0%	1,200	5%	751	3%	137	196
F	662	396	586	3%	76	096	419	296	91	096	41	096	0	0%	1	096	34	096	9	096	10	096
M	22,479	97%	14029	61%	8,450	37%	6,417	28%	3,162	14%	3,148	14%	119	196	17	096	1,166	5%	742	396	127	196
Service Maintenance	36,776		30932	84%	5,844	16%	18,891	51%	7,811	21%	2,708	7%	106	0%	7	096	1,409	496	663	296	194	196
F	9,094	25%	8448	23%	646	296	6,169	17%	1,668	5%	238	196	23	0%	3	096	347	196	77	096	58	096
М	27,682	75%	22484	61%	5,198	14%	12,722	35%	6,143	17%	2,470	7%	83	0%	4	096	1,062	3%	586	2%	136	0%
Total	74,721		55,251	74%	19,470	26%	29,731	40%	13,315	18%	8,290	11%	263	0%	39	0%	3,613	5%	1,882	3%	782	1%

^{*} American Indian/Alaskan Native

Frepresents employees who Self-Identified as Females

M represents employees who Self-Identified as Males

NOTE: Data may vary by +/- 4% due to variations in reporting methodology and/or external factors affecting the data collection process and have been rounded up to the nearest whole number.

^{**} Native Hawaiian Other Pacific Islander

^{***} Persons With Disabilities



MTA-Wide Agency as of December 31, 2024

MTA Agency	то		TAL	Mino	Minorities		Minorities		Minorities	Minorities		Minorities		Minorities		Minorities		Minorities		Minorities		ITES	BLA	CKS	HISPA	NICS	ASIA	ANS	AI/	AN*	NHO	OPI**	2+ R	ACES	VETE	RANS	PWI	D***
		#	%	#	%	#	%	#	%	#	%	#	%	#	%	#	%	#	%	#	%	#	%															
B&T		851		507	60%	344	40%	215	25%	178	21%	48	6%	5	1%	0	0%	61	7%	12	1%	11	1%															
	F	161	19%	132	16%	29	3%	79	9%	32	4%	11	1%	1	0%	0	0%	9	1%	2	0%	6	1%															
	М	690	81%	375	44%	315	37%	136	16%	146	17%	37	4%	4	0%	0	0%	52	6%	10	1%	5	1%															
BUS		3,974		3476	87%	498	13%	1,947	49%	894	22%	374	9%	21	1%	8	0%	232	6%	63	2%	34	1%															
	F	514	13%	484	12%	30	1%	313	8%	124	3%	16	0%	2	0%	0	0%	29	1%	3	0%	4	0%															
	М	3,460	87%	2992	75%	468	12%	1,634	41%	770	19%	358	9%	19	0%	8	0%	203	5%	60	2%	30	1%															
C&D		1,826		1197	66%	629	34%	339	19%	208	11%	524	29%	5	0%	1	0%	120	7%	19	1%	62	3%															
	F	581	32%	430	24%	151	8%	152	8%	88	5%	145	8%	2	0%	1	0%	42	2%	4	0%	27	1%															
	М	1,245	68%	767	42%	478	26%	187	10%	120	7%	379	21%	3	0%	0	0%	78	4%	15	1%	35	2%															
HQ		5,611		3598	64%	2,013	36%	1,318	23%	843	15%	999	18%	16	0%	6	0%	416	7%	160	3%	163	3%															
	F	1,976	35%	1481	26%	495	9%	701	12%	299	5%	296	5%	5	0%	4	0%	176	3%	24	0%	67	1%															
	М	3,635	65%	2117	38%	1,518	27%	617	11%	544	10%	703	13%	11	0%	2	0%	240	4%	136	2%	96	2%															
LIRR		7,550		3194	42%	4,356	58%	1,381	18%	988	13%	338	4%	26	0%	4	0%	457	6%	396	5%	79	1%															
	F	995	13%	605	8%	390	5%	341	5%	137	2%	52	1%	1	0%	0	0%	74	1%	21	0%	12	0%															
	М	6,555	87%	2589	34%	3,966	53%	1,040	14%	851	11%	286	4%	25	0%	4	0%	383	5%	375	5%	67	1%															
MNR		6,386		2794	44%	3,592	56%	1,297	20%	843	13%	205	3%	25	0%	4	0%	420	7%	386	6%	104	2%															
	F	730	11%	499	8%	231	4%	280	4%	110	2%	32	1%	6	0%	2	0%	69	1%	21	0%	20	0%															
	М	5,656	89%	2295	36%	3,361	53%	1,017	16%	733	11%	173	3%	19	0%	2	0%	351	5%	365	6%	84	1%															
NYCT		48,523		40485	83%	8,038	17%	23,234	48%	9,361	19%	5,802	12%	165	0%	16	0%	1,907	4%	846	2%	329	1%															
		9,634	20%	9177	19%	457	1%	6,659	14%	1,714	4%	436	1%	19	0%	4	0%	345	1%	67	0%	112	0%															
	_	38,889	80%	31308	65%	7,581	16%	16,575	34%	7,647	16%	5,366	11%	146	0%	12	0%	1,562	3%	779	2%	217	0%															
Total		74,721		55,251	74%	19,470	26%	29,731	40%	13,315	18%	8,290	11%	263	0%	39	0%	3,613	5%	1,882	3%	782	1%															

^{*} American Indian/Alaskan Native

Frepresents employees who Self-Identified as Females

M represents employees who Self-Identified as Males

NOTE: Data may vary by +/- 4% due to variations in reporting methodology and/or external factors affecting the data collection process and have been rounded up to the nearest whole number.

^{**} Native Hawaiian Other Pacific Islander

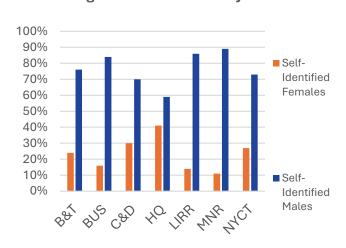
^{***} Persons With Disabilities



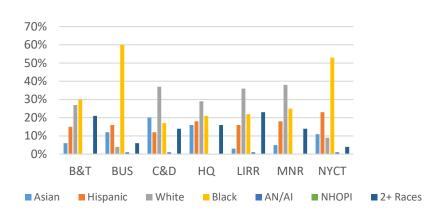
New Hires by Agency

January 1, 2024 – December 31, 2024

MTA Agencies New Hires By Sex



MTA Agencies New Hires By Race/Ethnicity



Agency	New Hires	Self-Identified Females	Minorities
B&T	33	24%	73%
BUS	761	16%	96%
C&D	153	30%	63%
HQ	588	41%	71%
LIRR	480	14%	64%
MNR	500	11%	62%
NYCT	3926	27%	91%

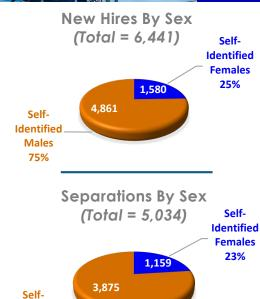


^{*}The above agency-specific data does not accurately reflect employee movements resulting from the transformation.



MTA-Wide New Hires & Separations by Sex

January 1, 2024 - December 31, 2024



Identified Males 77%

- During the 4th Quarter 2024, MTA hired 6,441
 employees, including 1,580 self-identified females and
 4,861 self-identified males. During this same reporting
 period, 5,034 employees separated from MTA, including
 1,159 self-identified females and 3,875 self-identified
 males.
- The result was a net increase of 421 self-identified female and 986 self-identified male employees.
- The number of employees who self-identified as veterans decreased by **89**. There were **93** veterans hired and **182** veterans separated during 2024.





MTA-Wide New Hires & Separations by Ethnicity

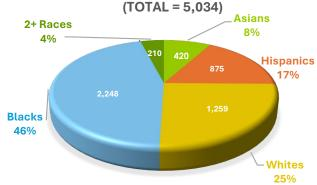
January 1, 2024 – December 31, 2024

NEW HIRES BY RACE/ETHNICITY



- During 2024, MTA hired 6,441 employees, 5,474 minorities and 967 non-minorities. During this same reporting period, 5,034 employees separated from MTA, 3,775 minorities and 1,259 non-minorities.
- The result was a net increase of 1,699 minority employees.
- The number of employees who self-identified as a person(s) with a disability decreased by 42. There were 42 persons with a disability hired and 84 persons with a disability separated during 2024.

SEPARATIONS BY RACE/ETHNICITY







EO Complaints and Litigation 2024





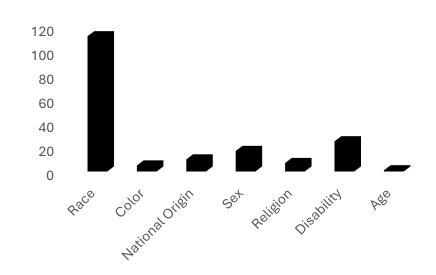
MTA – Wide Workforce: Q4

Title VI and Related Discrimination Complaints

January 1, 2024 – December 31, 2024

- 160 Title VI and Related* complaints were filed, citing 177 separate bases
- The most frequently cited basis was Race
- There were no Title VI Lawsuits filed.





Notes

Formal complaints and lawsuits can be filed alleging multiple bases.

* Related Discrimination complaints are filed by customers based on age, disability, religion and sex.



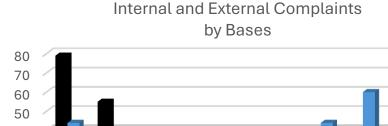


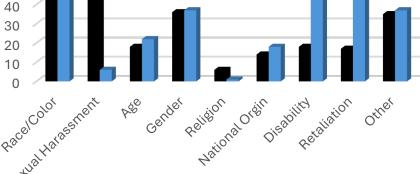
MTA – Wide Workforce: Q4

Title VII Employee Discrimination Complaints

January 1, 2024 – December 31, 2024

- 280 complaints were filed citing **547** separate bases
- The most frequently singularly-cited* basis was Race/Color
- There were 28 Lawsuits filed.





Internal

External

Formal complaints can be filed alleging multiple bases.

* Other consists of any of the remaining 12 legally protected bases not individually shown

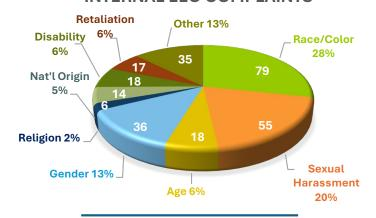




MTA-Wide EEO Internal/External Discrimination Complaints by Bases

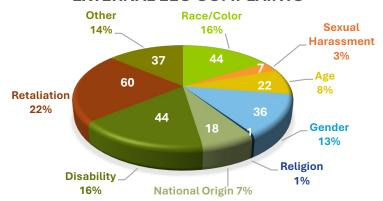
January 1, 2024 - December 31, 2024

INTERNAL EEO COMPLAINTS



- During 2024, MTA received 280 EEO complaints*, citing 547 separate bases, and 28 lawsuits.
- 176 filed internal complaints.
- 308 filed external complaints including lawsuits.
- The most frequently cited bases internally was Race/Color.

EXTERNAL EEO COMPLAINTS





Note: *Formal complaints can be filed alleging multiple bases.

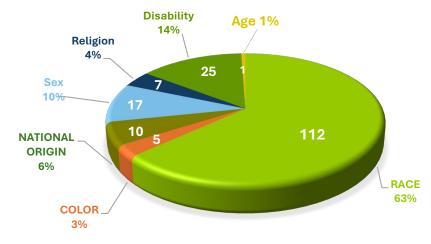
Additionally, numerous incoming matters were also handled during this time



MTA-Wide Title VI and Related Discrimination Complaints by Bases

January 1, 2024 - December 31, 2024

TITLE VI AND RELATED DISCRIMINATION COMPLAINTS



- During 2024, MTA received 160 Title VI and Related complaints, citing 177 separate bases and no Title VI lawsuit.
- 109 Title VI complaints* were filed.
- 51 Related discrimination complaints**
 were filed.
- The most frequently cited bases was Race.

Note: *Only Formal complaints filed, which can allege multiple bases, are included.

Note: **Related Discrimination complaints are filed by customers based on age, disability, religion and sex.





Department of Diversity and Civil Rights

MTA MWBE/DBE/SDVOB Program Activity

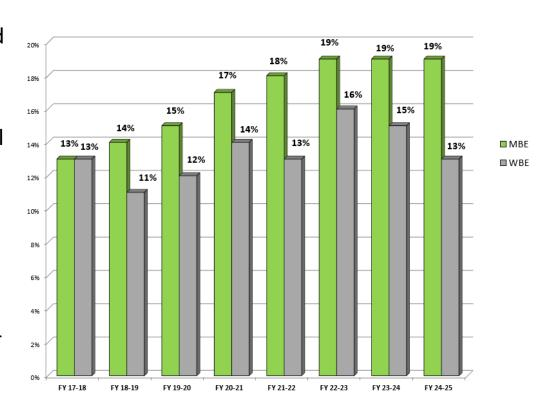
March, 2025

MWBE/DBE/SDVOB Activity

New York State Fiscal Year 2024-2025*
(Reporting Period: April 1, 2024, to December 31, 2024)

- Each quarter the MTA reports to the Empire State Development Corporation the MWBE participation on state-funded contracts.
- Reports are submitted 15 days after the end of each quarter, on January 15, April 15, July 15, and October 15.
- Reports include data on contracts with goals and MWBE contract payments.
- MTA established an overall MWBE goal of 30% for the New York State fiscal year 2024-2025, starting April 1, 2024.

NYS MWBE PAYMENTS APRIL 2017 - DECEMBER 2024



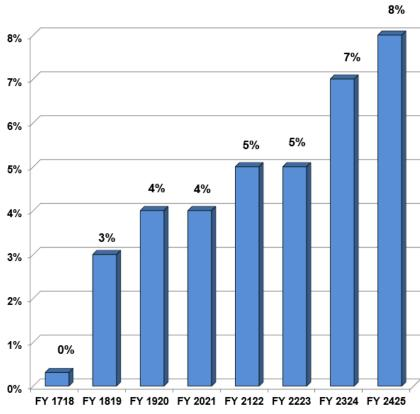
 During the first three-quarters of the FY 2024-25, the MTA has paid over \$2 billion on prime contracts, with \$683 million (32%) paid to certified MWBEs.

^{*}The State Fiscal Year runs from April 1st through March 31st

SDVOB Participation on State Funded Contracts New York State Fiscal Year 2024-2025* (Reporting Period: April 1, 2024, to December 31, 2024)

- Each quarter the MTA reports to the New York
 State Office of General Services the SDVOB participation on state funded contracts.
- Reports are submitted 30 days after the end of each quarter on January 30, April 30, July 30, and October 30.
- Reports include data on contracts with SDVOB goals and payments made to SDVOBs.
- New York State and MTA established an overall SDVOB goal of 6% for State fiscal year 2024-2025, starting on April 1, 2024.
- During the first three quarters of the FY 2024 25, the MTA paid \$637 million on prime contracts with \$48 million (8%), paid to certified SDVOBs.

SDVOB CONTRACT PAYMENTS October 2017 - December 2024



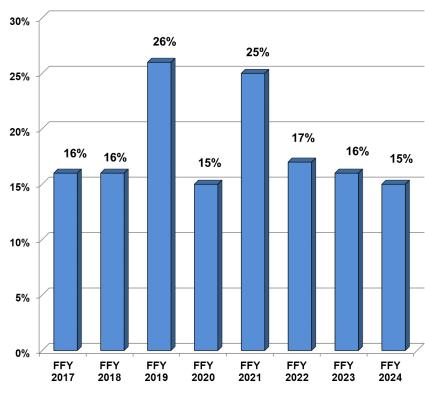
^{*}The State Fiscal Year runs from April 1st through March 31st.

DBE Participation in Federally Funded Contracts Federal Fiscal Year 2024 (Reporting Period: October 1, 2023, to September 30, 2024)

- On a semi-annual basis the MTA reports to the Federal Transit Administration on DBE participation in federally funded contracts.
- Reports are submitted on June 1st -covering October through March, and
 December 1st -- covering April through
 September. The December report also
 summarizes data for the entire Federal
 Fiscal Year ("FFY").
- Reports include DBE participation data on new awards and payments on ongoing and completed contracts.
- For FFY 2024, MTA's DBE goal is 20%.
- During FFY 2024, MTA awarded \$1.75

 billion in the federally funded portion of contracts, with approximately \$264 million (15%) being awarded to certified DBEs.
- On contracts closed during FFY 2024, MTA achieved 22% DBE participation.





MWBE, DBE, SDVOB Program – Capital Project Performance

	Federal DBE Goal 20%	NYS MBE Participation Goal (15%)	NYS WBE Participation Goal (15%)	SDVOB Participation Goal (6%)		
Term	Federal FY 2024 (Oct 2023 – Sep 2024)	(NYS FY 2024-25 Apr 2024 – Dec 2024)			
Total MTA Payments	\$1.6B	\$1B	\$1B	\$337M		
Total MWDBE Payments	\$400M (24%)	\$198M (19%)	\$129M (13%)	\$18M (5%)		

Report is based on original contract amount provided by MTA Agencies for third-party design and construction contracts (excluding rolling stock and signals).



^{**} Total does not include TBDs on Design Build contracts.

MWBE, DBE, SDVOB Program – Discretionary Spend

IT Discretionary Consulting Contract No. 14357

April 2024 – December 2024

Total Number of Awards- 67

Total Value of Awards- \$9.3 million

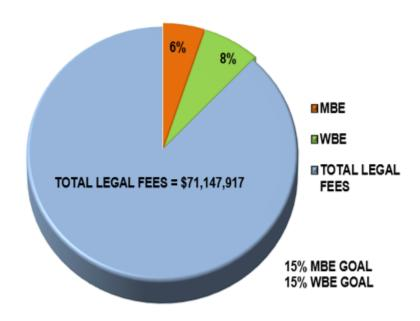
Discretionary spend since 2016 to Date

Total Number of Awards-1,161

Total Value of Awards- \$238 million

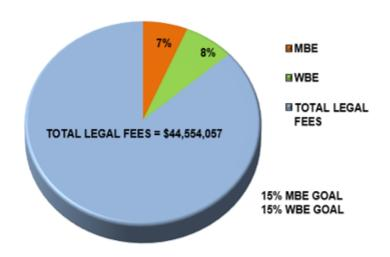
MTA - All Agency Legal Fee

April 2024 - December 2024



Actual MBE Participation: \$4,090,835 (6%) Actual WBE Participation: \$5,654,064 (8%)

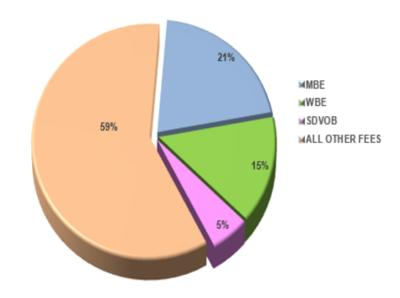
April 2023 - December 2023



Actual MBE Participation: \$3,255,636 (7%) Actual WBE Participation: \$3,661,505 (8%)

MTA All Agency Underwriter Fees

April 2024 – December 2024



 Actual MBE Participation:
 \$1,762,405 (21%)

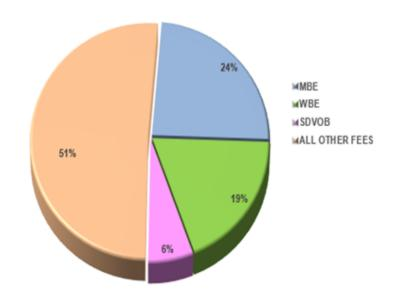
 Actual WBE Participation:
 \$1,249,453 (15%)

 Actual SDVOB Participation:
 \$438,955 (5%)

 All Other Underwriting Fees:
 \$5,014,185 (59%)

 Total Underwriting Fees:
 \$8,464,998

April 2023 - December 2023



Actual MBE Participation:
Actual WBE Participation:
Actual SDVOB Participation:
All Other Underwriting Fees:
Total Underwriting Fees:

\$1,256,998 (24%) \$978,583 (19%) \$312,852 (6%) \$2,658,592 (51%) \$5,207,025

MWBE, DBE, SDVOB Program – Asset Fund Managers/Combined Plans

As of December 2024

- Total assets managed by MWBEs: \$3.96 billion; or 34% of total assets
- Majority of assets are in traditional asset classes
- Traditional assets managed by MWBEs: \$3.79 billion; or 43% of traditional assets
 - MWBE firms manage
 - 86% of US Equities
 - 37% of Real Estate
 - 16% of Non-US Equities
 - 34% of Fixed Income
 - 16% of Credit/Private
- Alternative investments managed by MWBE's: \$168 million; or 7% of alternative investments



Department of Diversity and Civil Rights

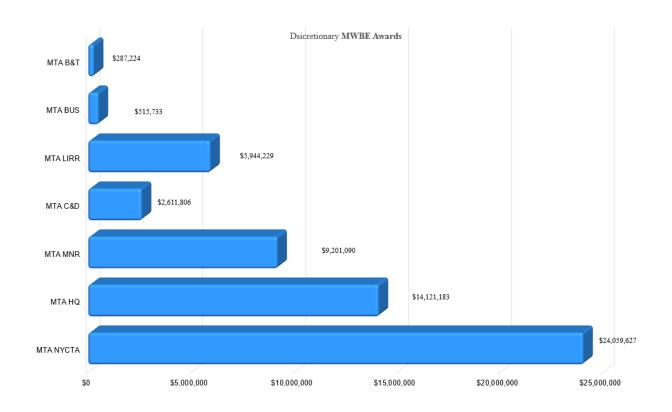
MTA
All Discretionary Spend
Including A&E, IT, Legal

March 24, 2025

MTA All Agency Discretionary Procurement Report

April 2024 - December 2024										
Agency		Total Awards	MV	VBE Discretionary	Discretionary MWBE		SBC	Discretionary		
		\$1.5M or Less		Awards		D	Discretionary	SBC		
MTA NYCTA	\$	148,297,168.82	\$	24,059,626.87	16%	\$	2,915,316.26	2%		
MTA MNR	\$	53,175,618.37	\$	9,201,089.77	17%	\$	1,280,843.06	2%		
MTA B&T	\$	9,455,387.67	\$	287,223.97	3%	\$	102,800.00	1%		
MTA LIRR	\$	63,326,331.37	\$	5,944,229.31	9%	\$	1,631,338.32	3%		
MTA HQ	\$	40,241,189.91	\$	14,121,182.53	35%	\$	-	0%		
MTA C&D	\$	4,278,043.68	\$	2,611,806.11	61%	\$	-	0%		
MTA BUS	\$	29,878,737.65	\$	515,732.58	2%	\$	174,488.80	1%		
Total	\$	348,652,477.47	\$	56,740,891.14	16%	\$ (6,104,786.44	2%		

^{*} Discretionary procurements include purchases for goods, miscellaneous procurements, personal or miscellaneous services.





Department of Diversity and Civil Rights

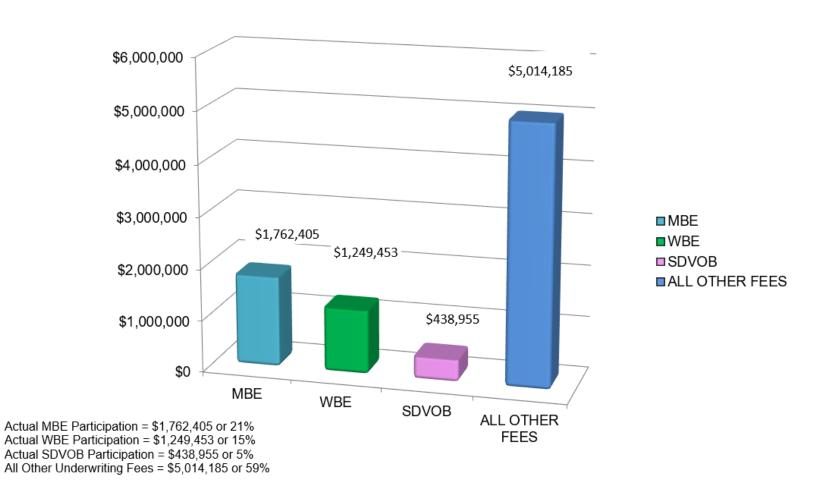
MTA

Underwriter Fees

March 24, 2025

MTA All Agency Underwriters Fees

MTA ALL AGENCY UNDERWRITER FEES APRIL 2024 - DECEMBER 2024





Department of Diversity and Civil Rights

MTA

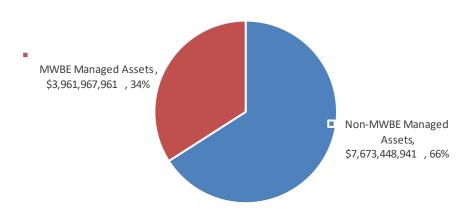
Asset Fund Managers

March 24, 2025

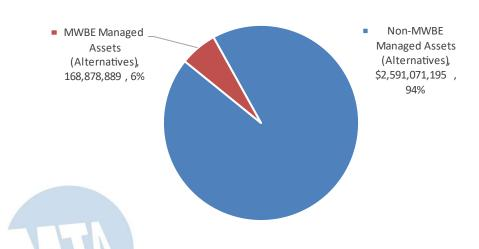
MTA Sponsored Plans – MWBE Participation

As December 2024

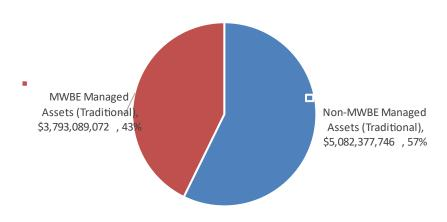




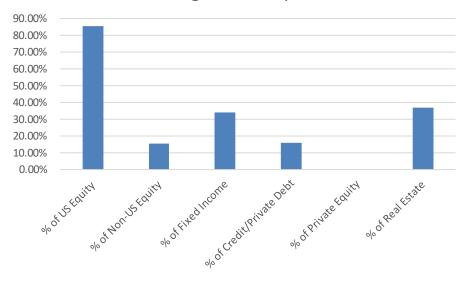
Combined Plans - Alternative Investments



Combined Plans - Traditional Investments



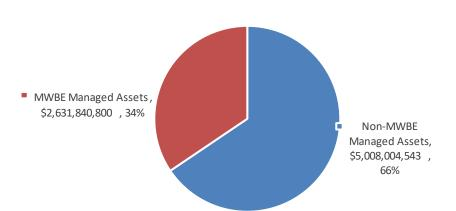
MWBE Managed Assets by Asset Class



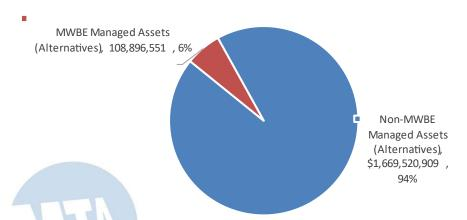
MTA Sponsored Plans – MWBE Participation

As December 2024

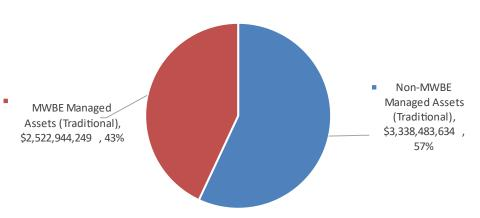




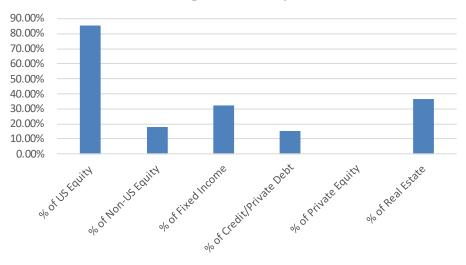
MTA Defined Benefit - Alternative Investments



MTA Defined Benefit - Traditional Investments

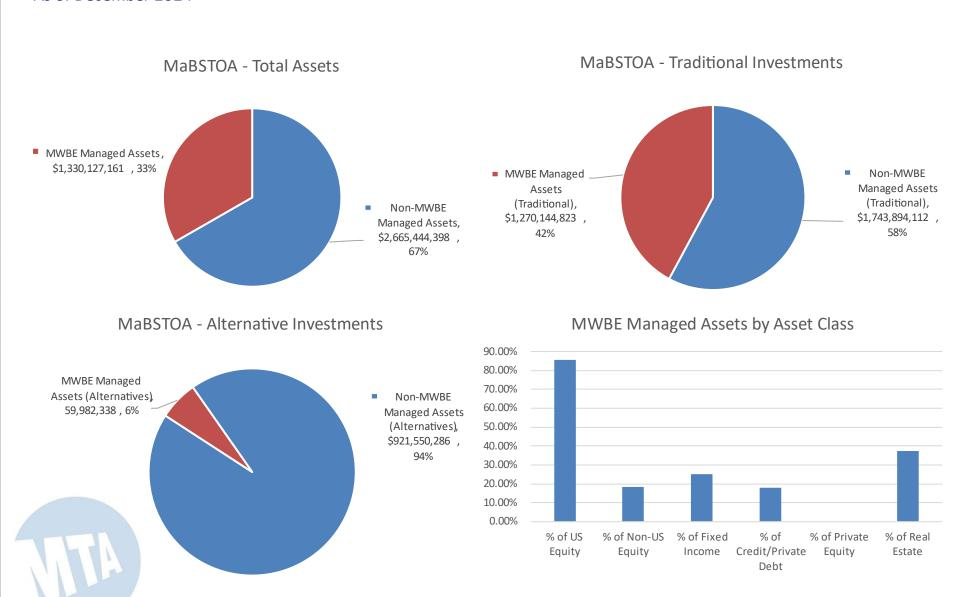


MWBE Managed Assets by Asset Class



MTA Sponsored Plans – MWBE Participation

As of December 2024





Department of Diversity and Civil Rights

MTA Business Development Initiatives

March 24, 2025

Business Development Initiatives – Outreach								
April	May	June						
Equity in Motion Summit – CUNY Graduate Center	NYPA & NYS CANAL CORPORATION SUPPLIER DIVERSITY EXPO – White Plains NY	DBE Certification Workshop						
ContractHER Procurement Fair – CUNY SCHOOL OF LAW	PSEG LI Virtual Supplier Diversity Procurement Fair for MWBE & SDVOB – Long Island Marriot	New Firm Orientation Workshop						
DBE Certification Workshop	37 11	CUNY MWBE I SDVOB Procurement Conference 2024 – John Jay College						
	NYC Small Business Month – Pier 36	Breaking Barriers and Creating Pathways – Kew Gardens NY						
	City & State's Diversity Summit – Baruch College	Rebuilding NYC Public Housing – NYC Technical College						
July	August	September						
MWBE Regional Opportunities Expo Series	DDCR Presents "DBE Certification Session"	DDCR Presents New Firm Orientation Session						
30th Annual Competitive Edge Conference	Greater Harlem Chamber of Commerce Presents: Honoring Senior Citizens Day	ENR NY/NJ Infrastructure Forum						
	Greater Harlem Chamber of Commerce Presents: CUNY 2024 Jobs & Career Fair	MTA Meet the Primes Event						
	Empowering Infrastructure Growth for Small Business Contractors - US DOT Small Business Transportation Resource Center - Northeast Region							
October	November	December						
DDCR Presents "DBE Certification Session"	2024 Annual Citywide M/WBE Procurement Fair	DDCR Presents New Firm Orientation Session						
MTA Presents its Capital Plan 2025 - 2029 - MANHATTAN	2024 Annual NYS MWBE Forum	DDCR Presents "DBE Certification Session"						
	MTA Presents its Capital Plan 2025 - 2029 - QUEENS	VETCON 2024						
	MTA Presents its Capital Plan 2025 - 2029 - BROOKLYN	SENATOR LEROY COMRIE'S MWBE EVENT						



Department of Diversity and Civil Rights

MTA Small Business Development Program

March 24, 2025

Small Business Development Program

Mission Statement

To develop and grow emerging contractors through classes, on-the-job training, and technical assistance on prime contracts with MTA Agencies, creating a larger pool of diverse, qualified contractors who can compete for and complete MTA construction projects safely, timely, and within budget.

Elements of the SBDP

- Prime Contract Bid Opportunities up to \$5 million
- Business Management, Leadership and Technical Training
- Access to Working Capital and Surety Bonding
- Comprehensive business consulting services
- ✓ Experience working on MTA Projects up to \$5 million

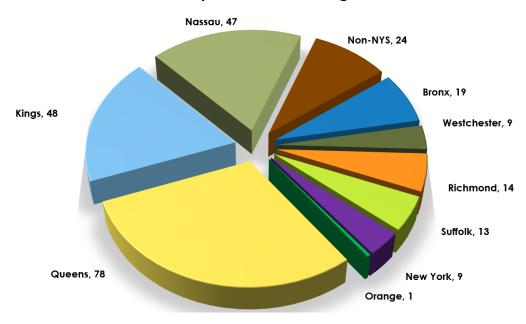
Benefits of the Program

- ✓ Uniform Set of Front-End Bid Documents for All Agencies: NYCT, MNR, B&T, LIRR, MTA BUS, and MTA C&D
- Fast-Track Payments 10 Business
 Days
- Awards SBMP & SBFP within <u>22</u>
 <u>business days</u>
- Closeouts SBMP & SBFP within 20 & 30 business days respectively
- ✓ Change Orders within <u>15 business</u> days
- ✓ Submittals within 10 business days
- ✓ RFIs within 5 business days



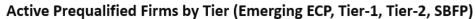
Small Business Development Program – NY Metropolitan Area Enrollment

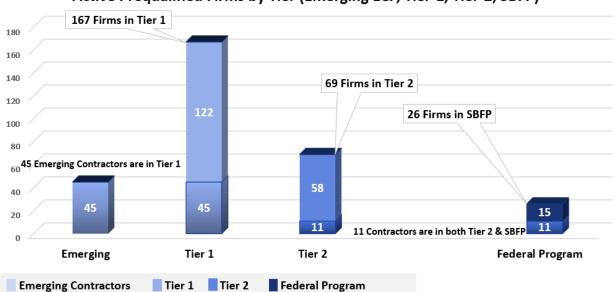
262 Firms Actively Enrolled in the Program





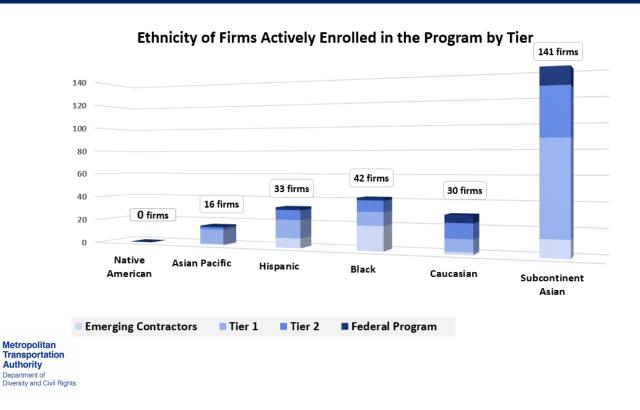
Small Business Development Program – Tier Participation





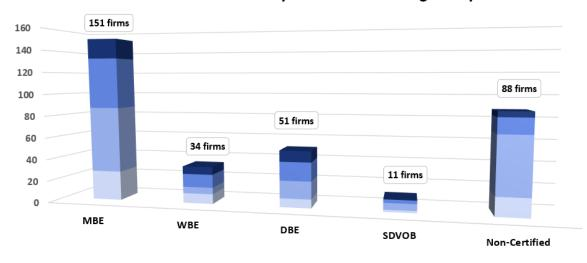


Small Business Development Program – Diversity of Tier Participants



Small Business Development Program – Certification of Program Participants

Certifications of Firms Actively Enrolled in the Program by Tier



Tier 2

Tier 1

■ Federal Program



Small Business Development Program – SBDP Loan Program

Small Business Loan	2023 Loans Awarded	2024 Loans Awarded	2024 Loan Activity				
Program			Q1	Q2	Q3	Q4	TOTAL
Number of Loans Facilitated	10	14	4	10	0	0	14
Total Loan Value	\$1,036,760	\$2,581,265	\$587,600	\$1,993,665	\$0	\$0	\$2,581,265

